## Winchester Police Department 3rd Quarter 2023 Traffic Summary

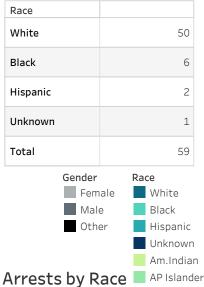
July 1 - September 30, 2023

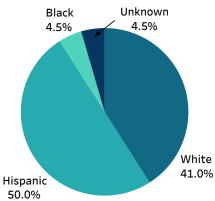
## OFFICE OF PROFESSIONAL STANDARDS

## 3rd Quarter 2023 Traffic Citation Offenses

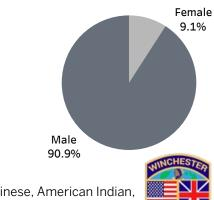
| Race                           | Summons | Warnings | Arrests | % Overall<br>Traffic Stops | Total City<br>Population |
|--------------------------------|---------|----------|---------|----------------------------|--------------------------|
| White                          | 370     | 375      | 9       | 60.13%                     | 64.5%                    |
| Black                          | 62      | 106      | 1       | 13.48%                     | 9.6%                     |
| Hispanic                       | 153     | 88       | 11      | 20.10%                     | 18.2%                    |
| Asian/Pacific Islander         | 6       | 4        | 0       | 1.00%                      | 2.3%                     |
| American Indian                | 0       | 1        | 0       | 0.01%                      | 0.0%                     |
| Race not<br>Identified/Unknown | 10      | 6        | 1       | 1.40%                      |                          |

## Searches Conducted





Arrests by Gender

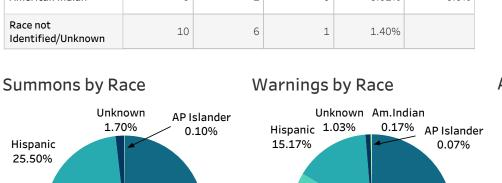


Software only tracks: White, Black, Hispanic, Asian/Pacific Islander, Chinese, American Indian, Japanese and Native Hawaiian/Other Pacific Islander. Those not listed have no summons/warnings. U.S. Census population data also tracks two or more races, which is not included in this report.

Created by: Crime Analyst Tara Taylor

White

65.00%



Black 18.30%

White

61.56%

Summons by Gender

Black

10.32%

